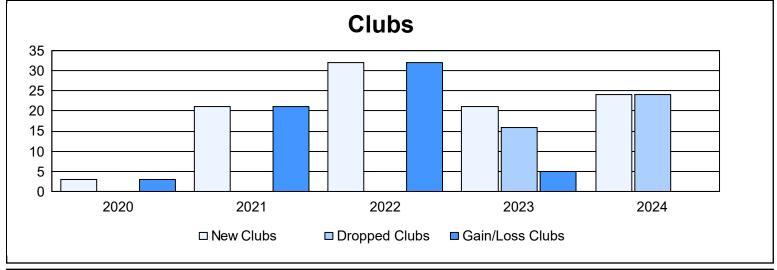
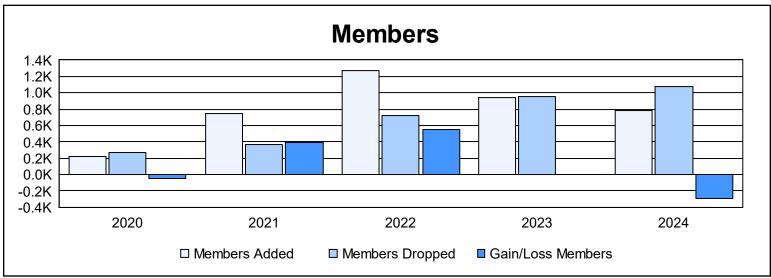
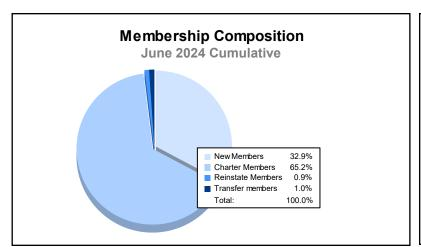
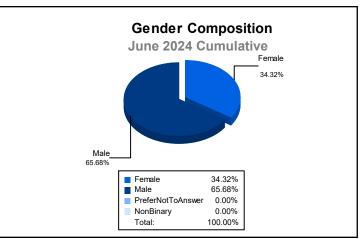
District 325 E As of June 2024 Cumulative

Year	New Clubs	Dropped Clubs	Gain/ Loss Clubs	New Members	Charter Members	Reinstate Members	Transfer Members	Total Member Added	Total Members Dropped	Gain/ Loss Members
2019-2020	3	0	3	113	96	8	1	218	269	-51
2020-2021	21	0	21	231	507	5	6	749	362	387
2021-2022	32	0	32	453	809	9	4	1,275	725	550
2022-2023	21	16	5	333	586	26	2	947	952	-5
2023-2024	24	24	0	257	510	7	8	782	1,080	-298
Average	20	8	12	277	502	11	4	794	678	117









MBR0065 Page 2 of 2 9/11/2024 1:37:58PM